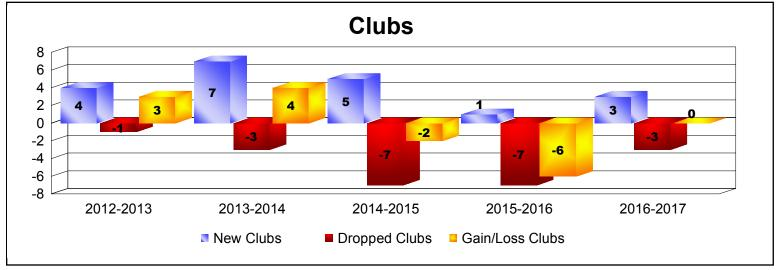
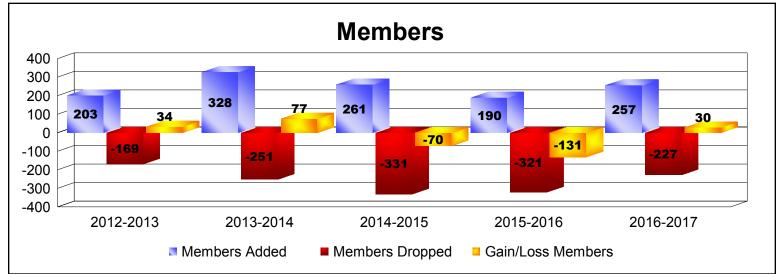
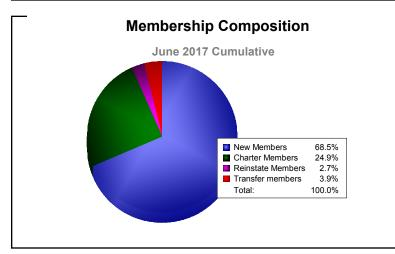
District 2 X2

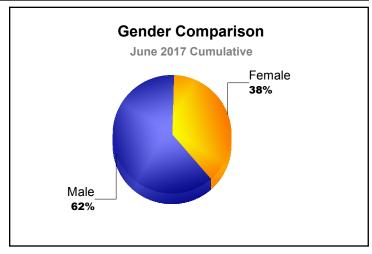
As of June 2017 Cumulative

Year	New Clubs	Dropped Clubs	Gain/ Loss Clubs	New Members	Charter Members	Reinstate Members	Transfer Members	Total Member Added	Total Members Dropped	Gain/ Loss Members
2012-2013	4	-1	3	92	97	6	8	203	-169	34
2013-2014	7	-3	4	136	172	9	11	328	-251	77
2014-2015	5	-7	-2	118	121	9	13	261	-331	-70
2015-2016	1	-7	-6	140	31	8	11	190	-321	-131
2016-2017	3	-3	0	176	64	7	10	257	-227	30
Average	4	-4	0	132	97	8	11	248	-260	-12









MBR0065 Page 1 of 1 7/21/2017 12:52:21PM